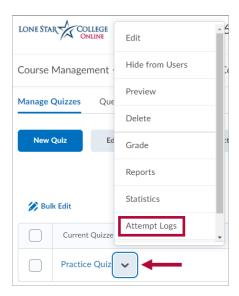
Quiz Attempt Logs

Last Modified on 07/28/2023 9:02 pm CDT

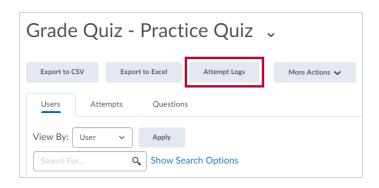
The quiz attempt logs track quiz attempt submissions per student, providing both an overview and a detailed set of logs.

Access Quiz Attempt Logs

- 1. On the **Quizzes** page, click the arrow next to the quiz name.
- 2. Choose how you want to access the **Attempt Logs**.
 - Option 1: Click [Attempt Logs].



• Option 2: On the Grade Quiz screen, click [Attempt Logs] at the top of the screen.

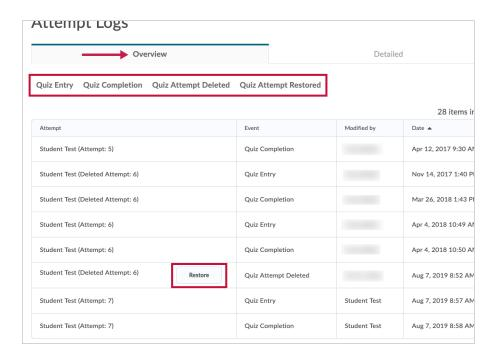


Overview Tab

The **Overview** tab tracks the following actions:

- Quiz Entry
 - Quiz Completion
 - Quiz Attempt Deleted
 - Quiz Attempt Restored

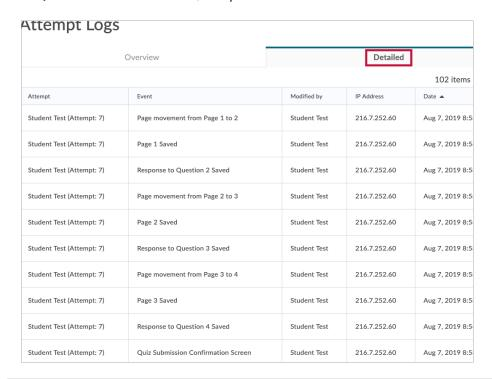
It also provides the ability to **[Restore]** a deleted attempt.



Detailed Tab

The **Detailed** tab tracks the following actions for each attempt:

- Quiz entry and re-entry
- Response Save time
- Page Movement time
- Quiz confirmation screen/completion



NOTE: The Detailed tab of the **Attempt Logs** screen will show every action for every attempt by every student. If you would like to focus on just one attempt by one student, see View the Quiz Attempt Log (https://vtac.lonestar.edu/help/a247).

