Move Discussion Threads and Replies

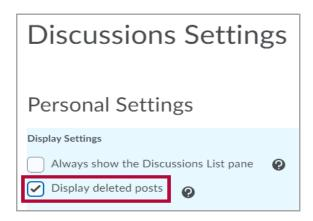
Last Modified on 01/10/2024 2:45 pm CST

Discussion threads and posts can be moved to topics other than the original topic they are posted to. If you think a thread or post belongs in a different topic, you can move it by copying it and choosing the option to delete the original thread or post. If a thread or post is applicable to more than one topic, you can copy it into as many other topics as you want.

1. Go to **Discussions** → **Settings**.

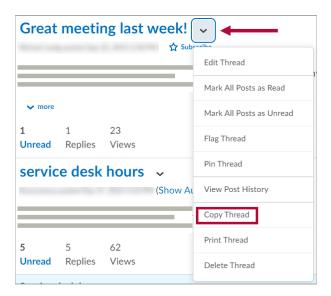


2. Check the [Display deleted posts] box.

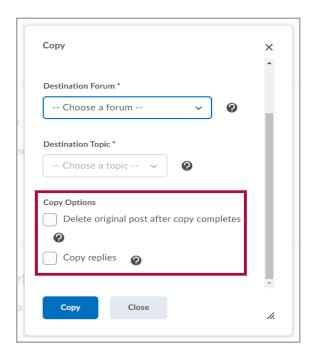


Copy or Move a Thread

1. Click [Copy Thread] from the thread's context menu.



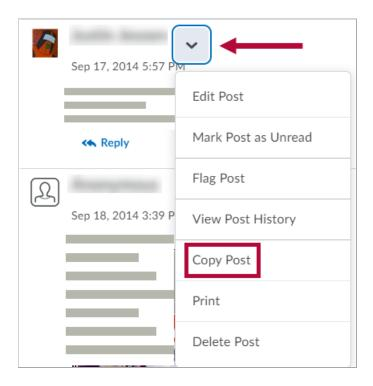
2. Select where you want to copy the thread to in the **Destination Forum** and **Destination Topic** drop-down lists.



- 3. Select the [Delete original post after copy completes] checkbox to delete the original post in the thread after the copy completes.
- 4. Click [Copy].

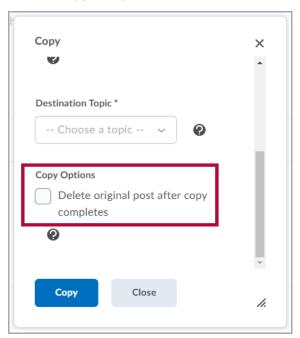
Copy or Move a Post

1. Click [Copy Post] from the post's context menu.



2. Select where you want to copy the post to in the **Destination Forum** and **Destination Topic** drop-down lists.

3. Select the **Delete original post after copy completes** checkbox to delete the original post after the copy completes.



4. Click [Copy].

NOTE: If you choose to delete the original thread or individual replies, it will still be visible to instructors in the original topic.