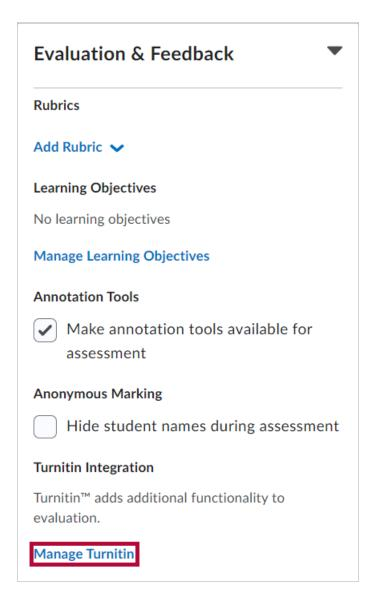
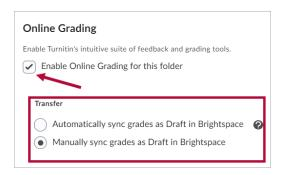
## Use Turnitin Feedback Studio (Online Grading) with an Assignment

Last Modified on 02/20/2025 9:11 am CST

From the Evaluation & Feedback panel, click [Manage Turnitin].
For general settings in Turnitin Feedback Studio, see Use <u>Turnitin with Assignments</u> (<a href="https://vtac.lonestar.edu/help/use-turnitin-with-assignments">https://vtac.lonestar.edu/help/use-turnitin-with-assignments</a>).



- 2. In the Turnitin Integration popup window, select [Enable Online Grading].
- 3. From the **Transfer** area, select the appropriate radio button.
  - [Automatically sync grades as Draft in Brightspace] Allows Online Grading to push grades to D2L automatically, but they will be in draft mode.
  - [Manually sync grades as Draft in Brightspace] Requires you to push grades to D2L manually.



4. If you want to use the **Similarity Report** function, select the checkbox **[Enable Similarity Report for this folder]**.



**NOTE:** Text submission in WYSIWYG editor is **NOT** recommended as it may not generate a similarity report.

**NOTE:** [Enable Similarity Report for this folder] is selected by default when you enable Online Grading. You must enable this prior to receiving submissions. If [Enable Similarity Report for this folder] is not checked before any papers are submitted, similarity reports will not be generated for <u>any</u> submissions, even if you click the checkbox later.

## Open an assignment submission in Turnitin Feedback Studio.

1. On the Folder Submissions page, click the [pencil] icon next to the submission.



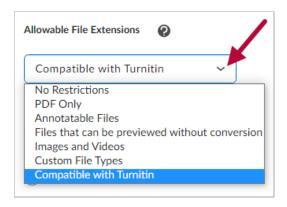
2. Add comments, highlight text, save, and print your Feedback Studio report using the available tools in the menu bar.

Show Feedback Tools Webinar

**TIP:** For more detailed help with Feedback Studio functionality, click the Help menu icon on the Feedback Studio screen.

## Allowable File Extensions with Turnitin Feedback Studio

Instructors can now restrict file types to those supported by Turnitin with the option [Compatible with Turnitin]. If an invalid type is submitted, an error is reported with no other side effect.



If you would like to use Turnitin from the <u>Turnitin.com (https://Turnitin.com)</u> website rather than through the integration with D2L, please contact <u>VTAC Support</u> (https://vtac.lonestar.edu/help/vtac-support).